

## **National Marine Manufacturers Association**

# **ECONOMIC SIGNIFICANCE** OF RECREATIONAL BOATING IN CONNECTICUT

nmma.org

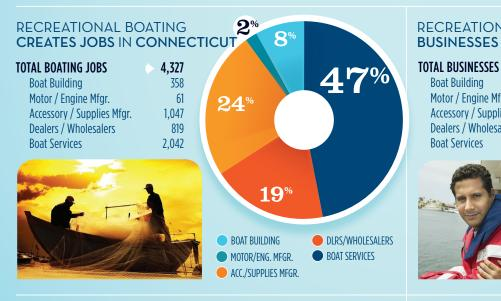
5 5	STOTAL ANNUAL ECONOMIC IMPACT OF RECREATIONAL BOATING \$1.34 BILLION

Number of Recreational Boats*	108,263
Recreational Boating Industry Businesses	537
Total Jobs	10,830
Annual Recreational Boating-Related Spending	<b>\$561.0</b> MILLION

## RECREATIONAL BOATS IN CONNECTICUT

TOTAL BOATS*	<b>108,263</b>	
<b>REGISTERED BOATS</b>	108,263	
Power boats	91,497	
PWCs	10,276	
Sailboats	6,431	POWER BOATS
Other Boats	59	85%
HOUSEHOLDS PER BOAT	12.7	00

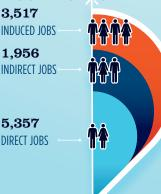
\* Total boats are registered boats as reported by states to the USCG.



### ESTIMATED JOBS IMPACT OF RECREATIONAL **BOATING-RELATED SPENDING IN CONNECTICUT**

EST. TOTAL JOBS	▶ 10,830
	MILLIONS
EST. TOTAL LABOR INCOME	\$447.1
Est. Direct Income	\$184.9
Est. Indirect Income	\$108.2
Est. Induced Income	\$154.0





**PWCs** 

9%



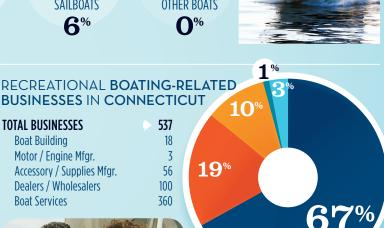
**Boat Building** 

**Boat Services** 

Motor / Engine Mfgr.

**Dealers / Wholesalers** 

Accessory / Supplies Mfgr.



DLRS/WHOLESALERS

BOAT SERVICES



#### **RECREATIONAL BOATING** INDUSTRY SALES IN CONNECTICUT

Boat Building	MILLIONS \$92.4				\$	<b>92.</b> 4	
Motor / Engine Mfgr. Accessory / Supplies Mfgr. TOTAL MFGR. SALES	\$35.9 \$606.1 <b>\$734.4</b>				\$	35.9	MILLION
Dealers / Wholesalers	\$315.1				\$6	<mark>06</mark> .1	
Boat Services TOTAL RETAIL & SERVICES SALES	\$533.0 <b>\$848.1</b>	Г			\$3	15.1	
<ul> <li>BOAT BUILDING</li> <li>MOTOR/ENG. MFGR.</li> <li>ACC./SUPPLIES MFGR.</li> </ul>		İ			\$5	33.0	MILLION
		0	200	400	600	800	1000

Source: NMMA's Center of Knowledge; Recreational Marine Research Center at Michigan State University